



The Rustler 36 is very much a yacht for the experienced and discerning sailor. She is built to the highest specification for serious blue water cruising and has an enviable reputation for performance, longevity, comfort and value for money.




Beautiful yachts beautifully built

## **Rustler Yachts**

Maritime Buildings, Falmouth Road Falmouth, Cornwall TR10 8AD

t: +44 (0) 1326 310120 f: +44 (0) 1326 314092 e: info@rustleryachts.com www.rustleryachts.com



This well-proven, fast, blue water cruiser, from the designers Holman and Pye, inspires complete confidence with excellent sailing performance and quality of design & build.

Her long, deep keel configuration gives her the kind of predictable and stable behaviour in a seaway that fin and skeg yachts simply cannot match. Her generous displacement, safe performance and seakindly characteristics make her a very forgiving and confidenceinspiring yacht.

She offers roominess below to carry heavy cruising loads while giving her owners comfortable living conditions.

Every Rustler 36 is built to take the worst of prevailing seas; to look after her crew and to carry that certain air of tradition that every yachtsman with blue water aspirations so covets.

The Rustler's heavy weather characteristics are why many are being sailed on long distance cruises, a few are on single handed passages but usually they are sailed by couples who find the safe ease of handling ideal for short handed sailing.

35 ft 4 in

26 ft 11 in 11 ft

5 ft 6 in

3.4 tons

7.5 tons

10.77 m

8.08 m

3.35 m

1.67 m

3.456 kg

7.623 kg



## Sail Areas

Length Overall

Beam

Draught


Ballast

Displacement

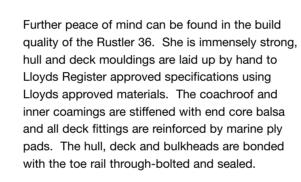
Length Waterline

**Principal Dimensions** 

24 sq.m Main 258 sq ft No.1 Genoa 435 sq ft 40.4 sq.m No.2 Genoa 341 sq ft 31.7 sq.m No.1 Jib 209 sq ft 19.5 sq.m







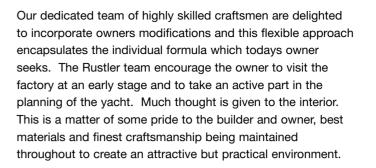
Each yacht is customised and hand built to an owners specification, although the Rustler 36 has evolved over well in excess of one hundred boats built so far, giving a very well proven standard configuration should the owner prefer.











On deck, safety is top priority. All control lines can be lead aft to the deep, spacious cockpit reducing time spent on deck. The rig is powerful yet easily handled by a crew of two (or single handed) and the standard of equipment is all the very highest quality.











